

Pin presenter webcams on the video bridge

By default, voice-activated camera switching is turned on and controls who is on stage.

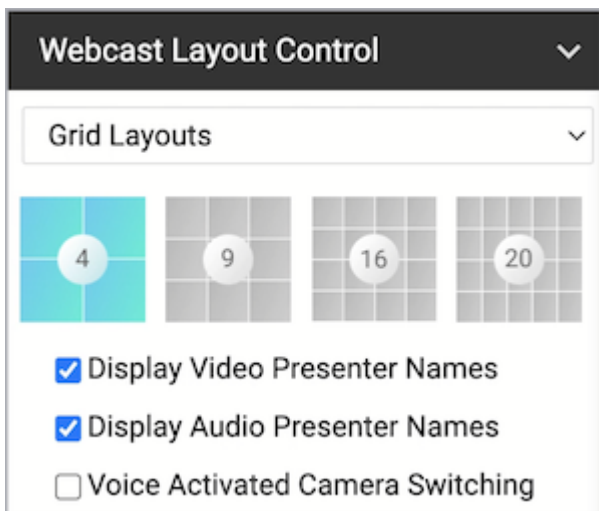
If you'd like to choose which presenter webcams are on stage, turn off voice-activated camera switching and pin presenters to the video bridge. In Filmstrip layouts, you can also select the presenters to highlight above the filmstrip. To learn more, see [About presenter webcam layouts](#).

Note: Only moderators can pin presenter webcams. To allow a presenter to pin webcams, promote them to the Presenter role.

Jump to: [Pin presenters \(single speaker and grid\)](#) | [Pin presenters and set the order \(filmstrip\)](#)









To pin a presenter's webcam (single speaker and grid layouts):

1. In the Live Studio, under the presenter list, click **Webcast Layout Control**.
2. Clear the check box next to **Voice Activated Camera Switching**.



3. In the presenter list, click the **Pin** button next to each presenter you want to display on stage. You can pin up to the total number of spots in the selected layout.

Select up to 4 Video Participant(s)

	Abigail Gomez Presenter	
	Damien Jones Guest	
	Pratap Joshi Guest	
	Cody Price Guest	


In the Single Speaker layout, a star next to a pinned presenter's name indicates they are highlighted on stage.


- When finished, click **Apply**.



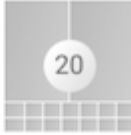
The video bridge updates and shows the presenters you pinned.

To pin presenters and set the order (filmstrip):

- In the Live Studio, under the presenter list, click **Webcast Layout Control**.
- Clear the check box next to **Voice Activated Camera Switching**.

Webcast Layout Control 

Filmstrip Layouts 

☒ Display Video Presenter Names
☒ Display Audio Presenter Names
☐ Voice Activated Camera Switching

- In the presenter list, click the **Pin** button next to each presenter *in the order you want to display* them on stage. You can pin up to the total number of spots in the selected

layout.

In the presenter list, pins are numbered to let you know the order the presenter webcams will be displayed. The yellow star next to pin 1 (and pin 2) indicates those presenters are highlighted in the large frames.

Select up to 8 Video Participant(s)

AG

Abigail Gomez

Presenter

DJ

Damien Jones

Guest

1

AV

Aman Ver

Guest

3

PJ

Pratap Joshi

Guest

VM

Valeria Morales

Guest

CP

Cody Price

Guest

2

Cancel

Apply

4. To highlight a presenter in a large frame above the filmstrip, click the **Up** arrow button next to their name.
5. When finished, click **Apply**.

Revision #4

Created 3 May 2022 21:46:50 by Nic

Updated 6 September 2022 18:02:48 by Ellen